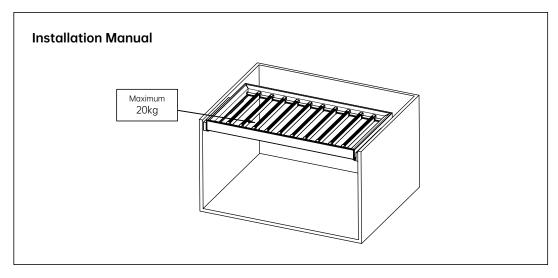
# **Installation instruction**

#### Preview



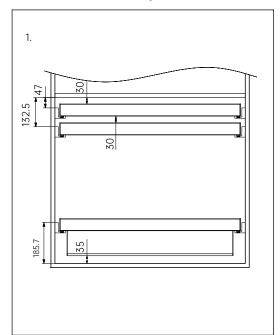
### Parts list

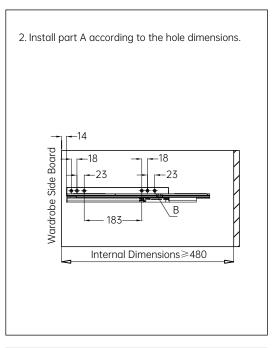


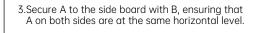
## Product Specifications and Applicable Cabinet Width

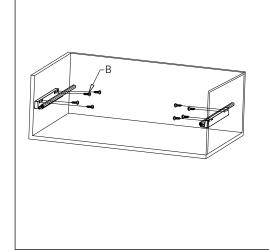
Specifications (W x D x H) mm	Applicable Cabinet Internal Width (Y) mm
564x466x66	560-568mm
664x466x66	660-668mm
764x466x66	760-768mm
864x466x66	860-868mm

## Installation Steps









4.Install C. C comes with adhesive Velcro, align it with the Velcro on A and adjust it to be horizontal during installation.

