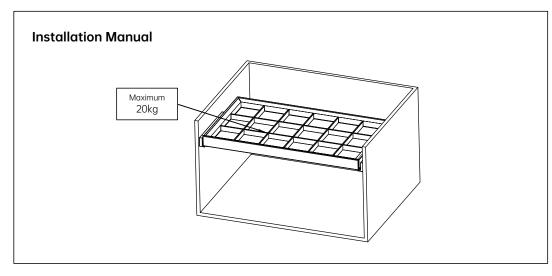
Installation instruction

Preview



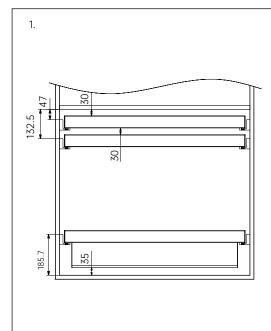
Parts list

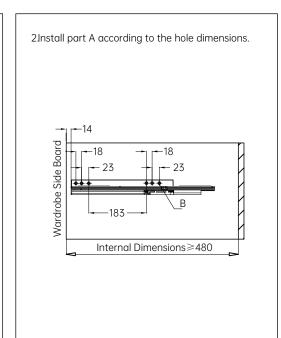


Product Specifications and Applicable Cabinet Width

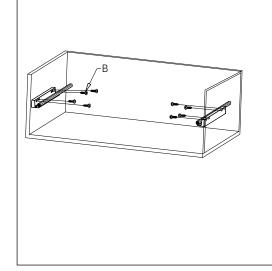
Specifications (W x D x H) mm	Applicable Cabinet Internal Width (Y) mm
564x464x66	560-568mm
664x464x66	660-668mm
764x464x66	760-768mm
864x464x66	860-868mm

Installation Steps





3.Secure A to the side board with B, ensuring that A on both sides are at the same horizontal level.



4. Install C. C comes with adhesive Velcro, align it with the Velcro on A and adjust it to be horizontal during installation.

magic stickers

C magic stickers

Velcro on rail

5.10.1551